

Features

- Support DALI-2 dimming mode
- 4-level current output can be realized by DIP-switch
- Soft dimming and flicker-free at any brightness
- Dimming range 1~100%, output current accuracy 1%
- Standby power input < 0.5 W, meets the requirements of ErP certification
- High PF, high efficiency, low THD
- Screw-free and pressing type strain relief, supports thicker cables and is easier to install
- Independent input and output strain relief, stronger wiring
- Intelligent LED hot-plug protection function
- $\mbox{\rm SELV}$ and $\mbox{\rm Class\,II\,design},$ suitable for use outside of the light
- Passed ENEC-TUV,CE,RCM,CCC,DALI-2 and other certifications
- IP20 protection grade, indoor use
- Nominal life-time up to 50,000 h

Interfaces

- DALI-2(DALI-2 DT6)

Functions

- Support central emergency application (dimming normal in DC input)
- Support self-contained emergency application
- Protective features (short-circuit,no-load, hot plug-in protection)

Suitable for lights

- Suitable for lights with independent drivers such as downlights, spotlights, panel lights, etc
- Not suitable for lights with built-in drivers

Typical applications

- LED indoor lighting
- LED office lighting
- LED commercial lighting





SPECIFICATIONS



- DALI-2 Constant Current LED Driver
- · Multiple current selection through dip switch.
- Output Current: 300 450mA
- Flicker Free: O/P Ripple current < 10%
- Output Wattage: 18W Max
- Output voltage range of 3-42Vdc
- Inbuilt Cable Clamp for Independent Installation
- Compact Housing
- · Suitable For Dry Locations
- Application
 - Shop, Retail & Hospitality

General Specifications

Rated Input Voltage	200-240Vac,50/60Hz			
Operating Input Voltage Range	180-264Vac,50/60Hz			
Input Current	<0.15 @ 230Vac			
Input Power	21.2W			
Power Factor	>0.95 @ 230Vac/Full Load, >90 @ 230Vac/>50% Load			
THD	<15% @ 230Vac/Full Load, THD <20% @ 230Vac/>50% Load			
Efficiency (Typical)	84%			
Driver Type	Constant Current DALI-2			
Output Current	450mA ±5%,400A ±5%,350mA ±5%,300mA ±5% *Refer DIP switch Table for O/P current selection			
Output Voltage Range	3-42Vdc (3-40Vdc at 450mA)			
Output Power	18W			
Number of Output Channels	1 Channel			
Output Type	Class II			
Dimming Controller Type	DALI-2			
Ambient Operating Temperature Range	-20°C to 45°C			
Max. Case Temperature	85°C			
Input Surge Protection	2KV			
Protections	Input Over Current : Non Resettable (Fuse)			
	Output Short Circuit : Auto Recovery (HICCUP Mode)			
	Output Open Circuit : Auto Recovery (HICCUP Mode)			
	Output Overload : YES			
	Over Temperature : Auto Recovery (HICCUP Mode)			
Safety Standards	EN61347-1/2-13, GB19510.1/14, En62384, IEEE1789			
Withstand Voltage	I/P-O/P:3750Vac			
Leakage Current	<0.7mA @ 230Vac			
Isolation resistance	I/P-O/P:100MΩ / 500Vdc / 25°C / 70% RH			
Life	50,000 Hours @ Tc 75°C			
Approvals / Class	SELV Equivalent			
Warranty	3 Years			
Weight	0.110 Kg			

Fulham extends a limited warranty only to the original purchaser or to the first user for a period of <u>03 years @ Tc 75°C</u> from the date of manufacture when properly installed and operated under normal conditions of use. For complete terms and conditions, please reference the Fulham Product Catalog (www.fulham.com). Due to a program of continuous improvement, Fulham reserves the right to make modifications or variations in design or construction to the equipment described. © Fulham Company Limited, All Rights Reserved.



SPECIFICATIONS



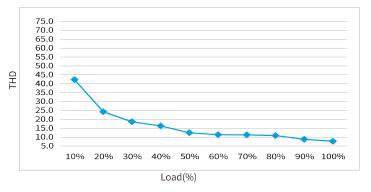
DIP Switch Chart:

Remark: ★ this current is factory default.

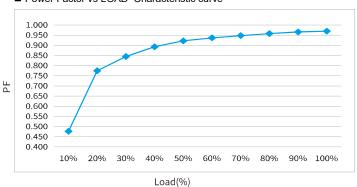
- this Switch is off.

Switching selection sheet							
PINtyp.	Irated	Output Voltage	Prated	1	2		
15.0W	300mA	3-42VDC	12.6W	ON	ON		
17.4W	350mA	3-42VDC	14.7W	_	ON		
19.8W	400mA	3-42VDC	16.8W	ON	-		
21.2W	450mA★	3-40VDC	18.0W	_			
Before use, always check dipswitch settings!							

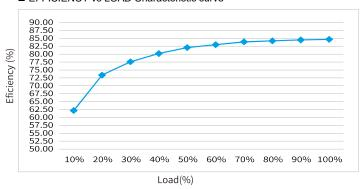
■ Total Harmonic Distortion vs LOAD Characteristic curve

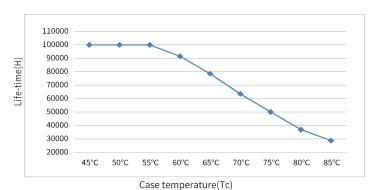


■ Power Factor vs LOAD Characteristic curve



■ EFFICIENCY vs LOAD Characteristic curve





Fulham extends a limited warranty only to the original purchaser or to the first user for a period of <u>03 years @ Tc 75°C</u> from the date of manufacture when properly installed and operated under normal conditions of use. For complete terms and conditions, please reference the Fulham Product Catalog (www.fulham.com). Due to a program of continuous improvement, Fulham reserves the right to make modifications or variations in design or construction to the equipment described. © Fulham Company Limited, All Rights Reserved.

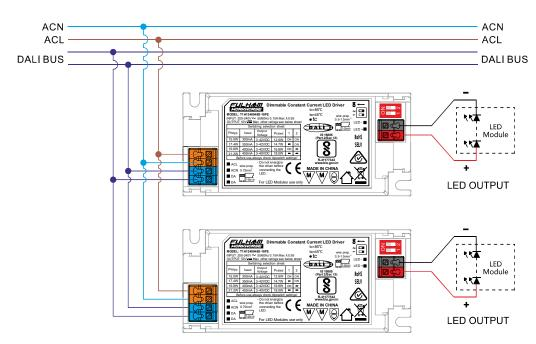


SPECIFICATIONS



DALI dimming application

Wiring diagram



Activating DALI control mode

- After installation according to the wiring diagram of DALI control application, the driver will automatically switch to the DALI control mode after receiving any DALI command.

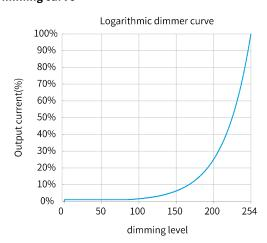
Remarks:

- Standard DALI control line voltage range:9.5V to 22.5V ,type 16V.
- The two DALI control lines polarity-reversible.
- Max. 64 DALI drivers per DALI control line.
- The maximum distance length of the DALI control line is 300m at $2\times1.5\text{mm}^2.$
- DALI bus can be wired together with any mains voltage cables, but separate wiring is recommended.

Wiring distance vs cable size

Cable size	Distance		
2×0.50mm ²	max.100m		
2×0.75mm ²	max.150m		
2×1.00mm ²	max.200m		
≥2×1.50mm²	max.300m		

Dimming curve



Remarks: The dimming curve can be selected by DALI configuration. The default is logarithmic dimming curve.

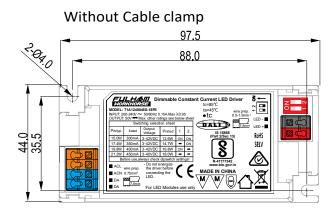
Fulham extends a limited warranty only to the original purchaser or to the first user for a period of 03 years @ Tc 75°C from the date of manufacture when properly installed and operated under normal conditions of use. For complete terms and conditions, please reference the Fulham Product Catalog (www.fulham.com). Due to a program of continuous improvement, Fulham reserves the right to make modifications or variations in design or construction to the equipment described. © Fulham Company Limited, All Rights Reserved.



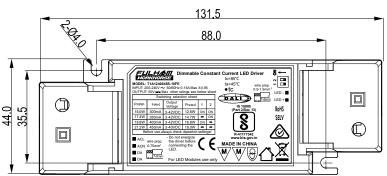
SPECIFICATIONS



Mechanical Data:



With Cable clamp



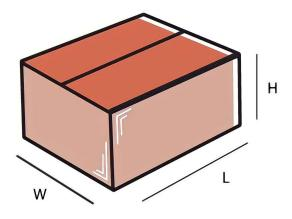




Note: All Dimensions are in mm.

Tolerance=±0.5mm

Packaging



Master carton

OUTER DIMENSION							
L	. W			Н			
450mm	450mm		m	180mm			
Net Weight	Gross Weight		Q	UANTITY			
7.50 kg		8.63 kg		72 pc.			

Installation Instructions:

Connect Wires as per details given on the Driver Screen. Keep proper ventilation around the LED Driver and do not stack any object on it. Also a 10-15 cm clearance must be kept when the adjacent device is a heat source. Do not exceed the declared Hot spot temperature(Tc max) under any circumstances.

Fulham extends a limited warranty only to the original purchaser or to the first user for a period of 03 years @ Tc 75°C from the date of manufacture when properly installed and operated under normal conditions of use. For complete terms and conditions, please reference the Fulham Product Catalog (www.fulham.com). Due to a program of continuous improvement, Fulham reserves the right to make modifications or variations in design or construction to the equipment described. © Fulham Company Limited, All Rights Reserved.