

T1A1240110S-42FE

Constant current Independent dimmable DALI-2



Features

- Support DALI-2 dimming mode
- -10-level current output can be realized by DIP-switch
- Soft dimming and flicker-free at any brightness
- Dimming range 1~100%, output current accuracy 1%
- Standby power input<0.5W, meets the requirements of ErP certification
- High PF, high efficiency, low THD
- Independent input and output strain relief, stronger wiring
- Intelligent LED hot-plug protection function
- SELV and Class II design, suitable for use outside of the light
- Passed ENEC-TUV,CE,RCM,CCC,DALI-2 and other certifications
- IP20 protection grade, indoor use
- Nominal life-time up to 50,000 h

Interfaces

- DALI-2(DALI-2 DT6)

Functions

- Support central emergency application (dimming normal in DC input)
- Support self-contained emergency application
- Protective features (short-circuit,no-load, hot plug-in protection)

Suitable for lights

- Suitable for lights with independent drivers such as downlights, spotlights, panel lights, etc
- Not suitable for lights with built-in drivers

Typical applications

- LED indoor lighting
- LED office lighting
- LED commercial lighting





T1A1240110S-42FE

Output Wattage : 42W Max

Output voltage range of 3-42Vdc

Inbuilt Cable Clamp for Independant

SPECIFICATIONS

Installation

Compact Housing

•

•



Application

- Suitable for Downlight

- Spot Lights, Led Panels

- DALI-2 Constant Current LED Driver
- Multiple current selection through dip switch.
- Output Current: 600 1100mA
- Flicker Free: O/P Ripple current < 10%
- Suitable For Dry Locations

General Specifications

Rated Input Voltage	200-240Vac,50/60Hz
Operating Input Voltage Range	180-264Vac,50/60Hz
Input Current	<0.3 @ 230Vac
Input Power	48W
Power Factor	>0.95 @ 230Vac/Full Load, >90 @ 230Vac/>50% Load
THD	<15% @ 230Vac/Full Load, THD <20% @ 230Vac/>50% Load
Efficiency (Typical)	88%
Driver Type	Constant Current DALI-2
Output Current	1100mA ±5%, 1050mA ±5%, 1000mA ±5%, 950mA ±5%, 900mA ±5%, 850mA ±5%, 800mA ±5%
	750mA ±5%, 700mA ±5%, 650mA ±5%, 600mA ±5% *Refer DIP switch Table for O/P current selection
Output Voltage Range	3-42Vdc (3-40Vdc @ 1050mA, 3-38Vdc @ 1100mA)
Output Power	41.8W
Number of Output Channels	1 Channel
Output Type	Class II
Dimming Controller Type	DALI-2
Ambient Operating Temperature Range	-20°C to 45°C
Max. Case Temperature	75°C
Input Surge Protection	2KV
Protections	Input Over Current : Non Resettable (Fuse)
	Output Short Circuit : Auto Recovery (HICCUP Mode)
	Output Open Circuit : Auto Recovery (HICCUP Mode)
	Output Overload : YES
	Over Temperature : Auto Recovery (HICCUP Mode)
Safety Standards	EN61347-1/2-13, GB19510.1/14, EN62384, IEEE1789
Withstand Voltage	I/P-O/P:3750Vac
Leakage Current	<0.7mA @ 230Vac
Isolation resistance	I/Ρ-Ο/Ρ:100MΩ / 500Vdc / 25°C / 70% RH
Life	50,000 Hours @70°C
Approvals / Class	SELV Equivalent
Warranty	3 Years
Weight	0.170 Kg
Note : Suitable for indoor application only	



T1A1240110S-42FE

SPECIFICATIONS



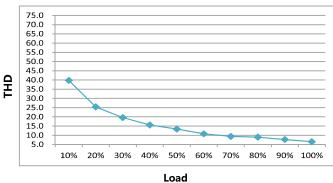
DIP Switch Chart :

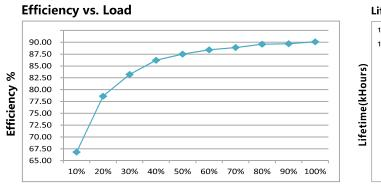
Remark: **★** this current is factory default.

- this Switch is off.

PIN typ.	Irated	Output Voltage	1	2	3	4
29W	600mA	42VDC	-	ON	ON	ON
34W	700mA	42VDC	ON	I	ON	ON
36W	750mA	42VDC			ON	ON
39W	800mA	42VDC	-	ON		ON
41W	850mA	42VDC		I	I	ON
43W	900mA	42VDC	ON	ON	ON	I
46W	950mA	42VDC			ON	
48W	1000mA	42VDC		ON	I	I
48W	1050mA	40VDC	ON		-	I
48W	1100mA ★	38VDC	-	-	-	-

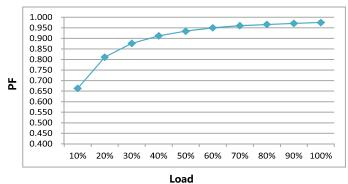




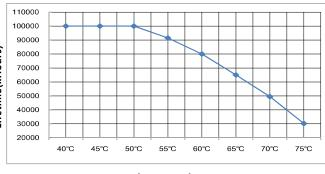


Load

Power factor vs. Load



Lifetime vs. case temperature



case temperature

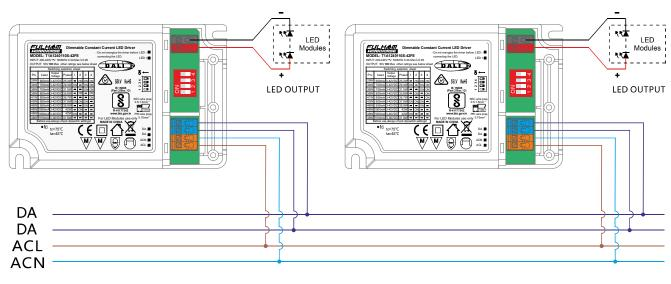




SPECIFICATIONS

DALI dimming application

Wiring diagram



••• Max. x64

Note: The voltage deviation of warm white and cool white light strings should be less than 0.5V

Activating DALI control mode

- After installation according to the wiring diagram of DALI control application, the driver will automatically switch to the DALI control mode after receiving any DALI command.

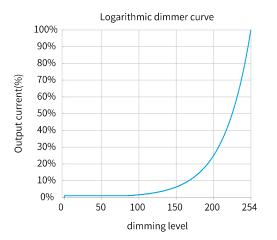
Remarks:

- Standard DALI control line voltage range:9.5V to 22.5V ,type 16V.
- The two DALI control lines polarity-reversible.
- Max. 64 DALI drivers per DALI control line.
- The maximum distance length of the DALI control line is 300m at 2×1.5mm².
- DALI bus can be wired together with any mains voltage cables, but separate wiring is recommended.

Wiring distance vs cable size

Cable size	Distance
2×0.50mm ²	max.100m
2×0.75mm ²	max.150m
2×1.00mm ²	max.200m
≥2×1.50mm ²	max.300m

Dimming curve



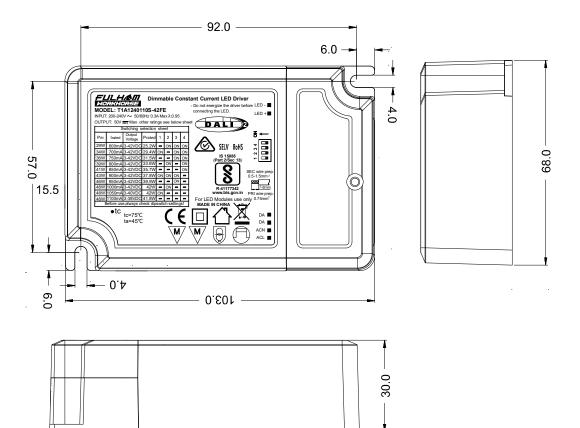
Remarks: The dimming curve can be selected by DALI configuration. The default is logarithmic dimming curve.



T1A1240110S-42FE SPECIFICATIONS



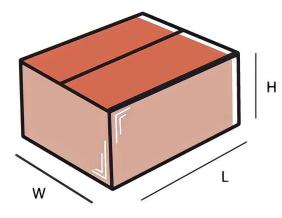
Mechanical Data :



Note : All Dimensions are in mm.

Tolerance=±0.5mm

Packaging



	Master	са	rton				
	OUTER DIMENSION						
	L		W		Н		
4	90mm		340mm		165mm		
	let eight		Gross /eight	QUANTITY			
10	.8 kg	1	1.9 kg	64 pc.			

Installation Instructions:

Connect Wires as per details given on the Driver Screen. Keep proper ventilation around the LED Driver and do not stack any object on it. Also a 10-15 cm clearance must be kept when the adjacent device is a heat source. Do not exceed the declared Hot spot temperature(Tc max) under any circumstances.