





Features

- Support DALI-2 dimming mode
- -10-level current output can be realized by DIP-switch
- Soft dimming and flicker-free at any brightness
- Dimming range 1~100%
- Standby power input<0.5W, meets the requirements of ErP certification
- High PF, high efficiency, low THD
- Independent input and output strain relief, stronger wiring
- Intelligent LED hot-plug protection function
- SELV and Class II design, suitable for use outside of the light
- Passed ENEC-TUV,CE,RCM,CCC,DALI-2 and other certifications
- IP20 protection grade, indoor use
- Nominal life-time up to 50,000 h

Interfaces

- DALI-2(DALI-2 DT6)

Functions

- Support central emergency application (dimming normal in DC input)
- Support self-contained emergency application
- Protective features (short-circuit,no-load, hot plug-in protection)

Suitable for lights

- Suitable for lights with independent drivers such as downlights, spotlights, panel lights, etc

Typical applications

- LED indoor lighting
- LED office lighting
- LED commercial lighting



















SELV & PREE

SPECIFICATIONS

- DALI-2 Constant Current LED Driver
- · Multiple current selection through dip switch.
- Output Current: 800 1250mA
- Flicker Free: O/P Ripple current < 10%
- Output Wattage: 50W Max
- Output voltage range of 3-42Vdc
- Linear CRCA Cabinet
- Suitable For Dry Locations
- Application:
 - Suitable for indoor SELV application
 - Suitable for Linear fixture for Office, Education, Storage area and Retail

General Specifications

Rated Input Voltage	200-240Vac,50/60Hz				
Operating Input Voltage Range	180-264Vac,50/60Hz				
Input Current	<0.35 @ 230Vac				
Input Power	57W				
Power Factor	>0.95 @ 230Vac/Full Load, >90 @ 230Vac/>30% Load				
THD	<10% @ 230Vac/Full Load, THD <20% @ 230Vac/>30% Load				
Efficiency (Typical)	90%				
Driver Type	Constant Current DALI-2				
Output Current	$1250 \text{mA} \pm 5\%, \ 1200 \text{mA} \pm 5\%, \ 1150 \text{mA} \pm 5\%, \ 1100 \text{mA} \pm 5\%, \ 1050 \text{mA} \pm 5\%, \ 1000 \text{mA} \pm 5\%, \ 950 \text{mA} \pm 5\%, \ 850 \text{mA} \pm 5\%, \ 800 $				
Output Voltage Range	3-42Vdc (3-41.5Vdc @ 1200mA, 3-40Vdc @1250mA)				
Output Power	50W				
Number of Output Channels	1 Channel				
Output Type	Class I				
Dimming Controller Type	DALI-2				
Ambient Operating Temperature Range	-20°C to 60°C				
Max. Case Temperature	90°C				
Input Surge Protection	2.5KV				
Protections	Input Over Current : Non Resettable (Fuse)				
	Output Short Circuit : Auto Recovery (HICCUP Mode)				
	Output Open Circuit : Auto Recovery (HICCUP Mode)				
	Output Overload : YES				
	Over Temperature : Auto Recovery (HICCUP Mode)				
Safety Standards	EN61347-1/2-13, GB19510.1/14, EN62384, IEEE1789				
Dali Standards	IEC62386-101, 102, 207				
Withstand Voltage	I/P-O/P:3750Vac, I/P-FG:1750Vac, O/P-FG:500Vac				
Leakage Current	<0.75mA @ 240Vac				
Isolation resistance	I/P-O/P:100MΩ / 500Vdc / 25°C / 70% RH				
Life	50,000 Hours @ 85°C				
Approvals / Class	SELV Equivalent				
Warranty	3 Years				
Weight	0.250 Kg				
I Nata Cuitable for indeed and indeed as					
Note: Suitable for indoor application only	<u> </u>				

Fulham extends a limited warranty only to the original purchaser or to the first user for a period of <u>03 years @ Tc 85°C</u> from the date of manufacture when properly installed and operated under normal conditions of use. For complete terms and conditions, please reference the Fulham Product Catalog (www.fulham.com). Due to a program of continuous improvement, Fulham reserves the right to make modifications or variations in design or construction to the equipment described. © Fulham Company Limited, All Rights Reserved.



SPECIFICATIONS



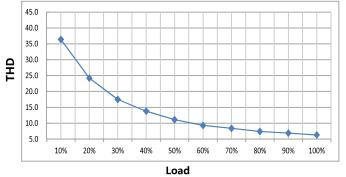
DIP Switch Chart:

Switching selection sheet								
Pin(W)	Output			Switch				
typ.	Prated(W)	Irated(mA)	Voltage(Vdc)	1	2	3	4	
38	33.6	800	3-42	_	ON	ON	ON	
41	35.7	850	3-42	ON	_	ON	ON	
43	37.8	900	3-42	_	_	ON	ON	
46	39.9	950	3-42	_	ON	_	ON	
48	42.0	1000 🗔	3-42	_	_	_	ON	
50	44.1	1050	3-42	ON	ON	ON	_	
53	46.2	1100 🔲	3-42	_	-	ON	_	
55	48.3	1150	3-42	_	ON	-	_	
57	49.8	1200	3-41.5	ON	_	_	_	
57	50.0	1250	3-40	_	_	_	_	
Before use, always check dipswitch settings!								

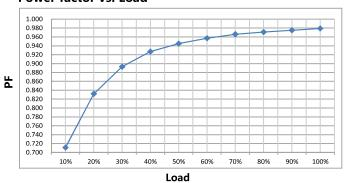
Remark: this current is factory default.

- this Switch is off.

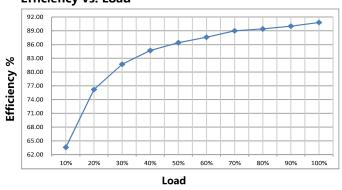




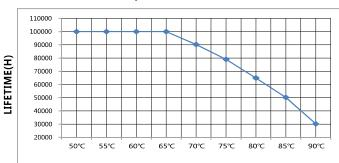
Power factor vs. Load



Efficiency vs. Load



Lifetime vs. case temperature



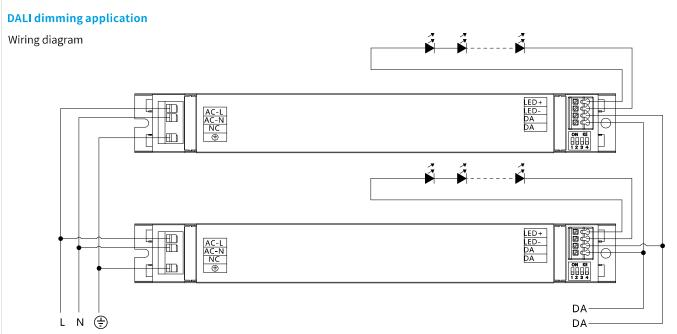
case temperature

Fulham extends a limited warranty only to the original purchaser or to the first user for a period of 03 years @ Tc 85°C from the date of manufacture when properly installed and operated under normal conditions of use. For complete terms and conditions, please reference the Fulham Product Catalog (www.fulham.com). Due to a program of continuous improvement, Fulham reserves the right to make modifications or variations in design or construction to the equipment described. © Fulham Company Limited, All Rights Reserved.



SPECIFICATIONS





Activating DALI control mode

- After installation according to the wiring diagram of DALI control application, the driver will automatically switch to the DALI control mode after receiving any DALI command.

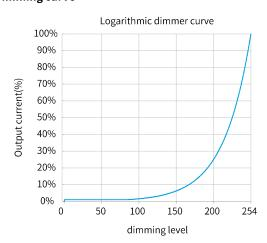
Remarks:

- Standard DALI control line voltage range:9.5V to 22.5V ,type 16V.
- The two DALI control lines polarity-reversible.
- Max. 64 DALI drivers per DALI control line.
- The maximum distance length of the DALI control line is 300m at $2\times1.5\text{mm}^2.$
- DALI bus can be wired together with any mains voltage cables, but separate wiring is recommended.

Wiring distance vs cable size

Cable size	Distance		
2×0.50mm ²	max.100m		
2×0.75mm²	max.150m		
2×1.00mm²	max.200m		
≥2×1.50mm²	max.300m		

Dimming curve



Remarks: The dimming curve can be selected by DALI configuration. The default is logarithmic dimming curve.

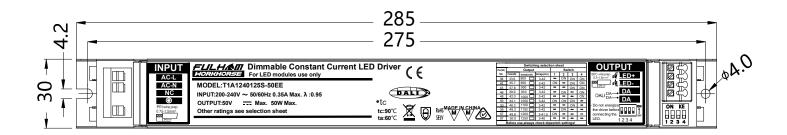
Fulham extends a limited warranty only to the original purchaser or to the first user for a period of 03 years @ Tc 85°C from the date of manufacture when properly installed and operated under normal conditions of use. For complete terms and conditions, please reference the Fulham Product Catalog (www.fulham.com). Due to a program of continuous improvement, Fulham reserves the right to make modifications or variations in design or construction to the equipment described. © Fulham Company Limited, All Rights Reserved.

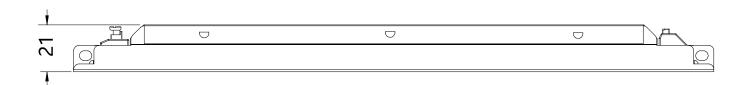


SPECIFICATIONS



Mechanical Data:

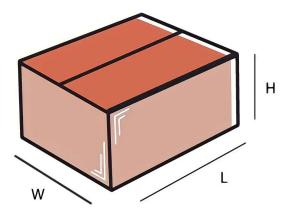




Note: All Dimensions are in mm.

Tolerance=±0.5mm

Packaging



Master carton

OUTER DIMENSION							
L		W		Н			
355mm		325m	m	170mm			
Net Weight		Gross Weight	Q	UANTITY			
8.02 kg		9.15 kg	35 pc.				

Installation Instructions:

Connect Wires as per details given on the Driver Screen. Keep proper ventilation around the LED Driver and do not stack any object on it. Also a 10-15 cm clearance must be kept when the adjacent device is a heat source. Do not exceed the declared Hot spot temperature(Tc max) under any circumstances.

Fulham extends a limited warranty only to the original purchaser or to the first user for a period of 03 years @ Tc 85°C from the date of manufacture when properly installed and operated under normal conditions of use. For complete terms and conditions, please reference the Fulham Product Catalog (www.fulham.com). Due to a program of continuous improvement, Fulham reserves the right to make modifications or variations in design or construction to the equipment described. © Fulham Company Limited, All Rights Reserved.