



### **FEATURES**

- Supports DALI-2 + PUSH DIM Control + NFC
- Inbuilt CLO Function
- Compliance to DALI-2 PART 101, 102, 207, 250, 251, 252, 253
- DALI Function setting through NFC
  - a. O/P Current setting in step of 1mA.
  - b. Set Min-Max level.
  - c. Set system failure level.
  - d. Set power on level.
  - e. Set address manually 0 to 63.
  - f. Create Groups manually 1 to 16.
  - g. Set Fade time.
  - h. Set fade rate.
  - i. change dimming curve manually Linear OR Logarithmic.
  - j. Set Scenes manually.
- SELV CLASS II Design.
- Dimming range 0.1% to 100%.
- High PF, Low THD, High Efficiency.
- CE, Flicker free.
- Life 50,000hrs.
- Suitable for indoor use only.

### **INTERFACE**

- DALI-2 DT6
- PUSH-DIM

#### **FUNCTIONS**

- Memory function
- Suitable for emergency lighting (EL)
- Protection features (short circuit, open circuit, over load, no load, hot plug-in)

### **SUITABLE FOR LIGHTS**

- Suitable for Linear lights, tri-proof lights, working lights and other linear or ultra thin lights.

## TYPICAL APPLICATIONS

- LED Indoor lighting.
- LED Office lighting.
- LED Commercial lighting.





































## **SPECIFICATIONS**



- Dimmable Constant Current 1-Channel LED Driver with DALI DT6
- Support DALI dimming function
- Dimming range 0.1 to 100%
- NFC Programable
- DALI PART 101, 102, 207, 251, 252 & 253
- Inbuilt CLO Function
- Output Wattage: 80W Max
- Output voltage range of 10-54Vdc
- Output Current: 1000 2000mA
- Flicker-free at any brightness,meeting the standard of flicker-free(IEEE 1789-2015)

#### **Application**

- LED indoor lighting
  - LED office lighting
  - LED architectural lighting
  - LED panel lamp lighting

General	Specifications	
---------	----------------	--

	0.00 10 0.00 0.00 0.00 0.00 0.00 0.00 0			
Rated Input Voltage	240VAC ±10%, 50/60Hz			
Operating Input Voltage Range	196-264VAC, 50/60Hz			
Input Current Max.	0.43 @ 240Vac			
Input Power	91W			
Power Factor	>0.95 @ 240Vac Full Load			
THD	<10% @ 240Vac Full Load			
Efficiency (Typical)	88%			
Driver Type	Constant Current DALI-2			
Output Current	1000mA to 2000mA ±3% (Current setting through NFC, with step of 0.1mA)			
	*Refer Voltage vs O/P current graph			
Output Voltage Range	10-54Vdc			
Dimming Controller Type	DALI-2 (Amplitude/CCR dimming)			
Output Power	80W			
Number of Output Channels	1 Channel			
Output Type	Class II			
Ambient Operating Temperature Range	-20°C to 60°C			
Max. Case Temperature	90°C			
Input Surge Protection	2KV			
Protections	Input Over Current : Non Resettable (Fuse)			
	Output Short Circuit : Auto Recovery (HICCUP Mode)			
	Output Open Circuit : Auto Recovery (HICCUP Mode)			
	Output Overload : YES			
	Over Temperature : Auto Recovery (HICCUP Mode)			
Standards	EN55015, EN61000-3-2, EN61000-3-3			
	EN61547, EN61000-4-2,3,4,5,6,8,11			
	EN61347-1, EN61347-2-13			
	IEEE1789			
Withstand Voltage	I/P-O/P:3750Vac, I/P-FG:1750Vac, O/P-FG:500Vac, I/P-DALI:500Vac			
Leakage Current	<0.5mA @ 240Vac			
Isolation resistance	I/P-O/P:100MΩ / 500Vdc / 25°C / 70% RH			
Life	50,000 Hours @ 80°C			
Approvals / Class	SELV Equivalent			
Warranty	5 Years at Tc 80°C			
Weight	0.410 Kg			
	······································			

Note: Suitable for indoor application only

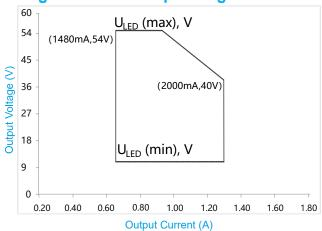
Fulham extends a limited warranty only to the original purchaser or to the first user for a period of <u>05 years @ Tc 80°C</u> from the date of manufacture when properly installed and operated under normal conditions of use. For complete terms and conditions, please reference the Fulham Product Catalog (www.fulham.com). Due to a program of continuous improvement, Fulham reserves the right to make modifications or variations in design or construction to the equipment described. © Fulham Company Limited, All Rights Reserved.



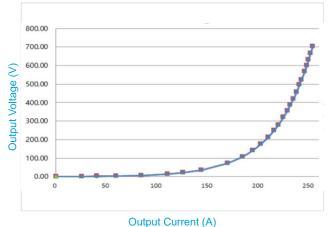
**SPECIFICATIONS** 



## Voltage and current operating window

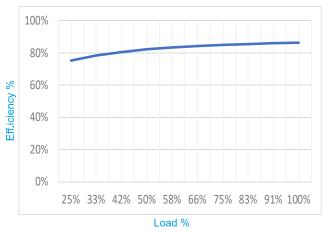


## **Dimming Curve**

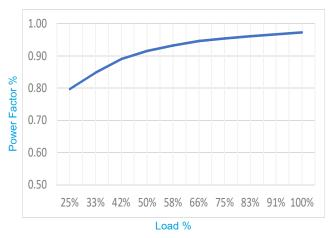


**Remarks:** The default is logarithmic dimming curve.

## Typical Efficiency Vs Load %



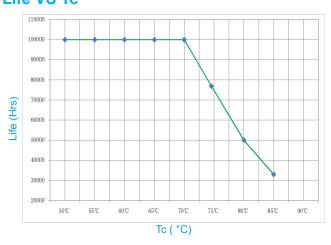
## **Power factor vs Load**



## A-THD Vs Load %



## **Life VS Tc**



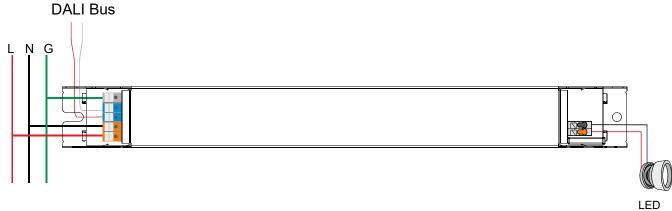
Fulham extends a limited warranty only to the original purchaser or to the first user for a period of <u>05 years @ Tc 82°C</u> from the date of manufacture when properly installed and operated under normal conditions of use. For complete terms and conditions, please reference the Fulham Product Catalog (www.fulham.com). Due to a program of continuous improvement, Fulham reserves the right to make modifications or variations in design or construction to the equipment described. © Fulham Company Limited, All Rights Reserved.



**SPECIFICATIONS** 




#### **DALI dimming application**



### **Activating DALI control mode**

- After installation according to the wiring diagram of DALI control application, the driver will automatically switch to the DALI control mode after receiving any DALI command.

#### **PUSH dimm**



#### Using PUSH DIM controls:

After installation according to the wiring diagram of PUSH-DIM control application,

1. Press PUSH switch it will increase the Brightness, release the witch and again press PUSH switch it will Reduce the Brightness.

## Multiple lights synchronize control operation

method 1: Step 1:long press the PUSH-DIM switch, confirm each light is on.

Step 2:short press the PUSH-DIM switch, confirm each light is off.

Step 3:long press the PUSH-DIM switch, confirm each light is from darkest to brightest and all the lights are synchronous.

method 2: - Long press the PUSH-DIM dimming switch for more than 15s, all drivers will output 100% brightness and the color temperature is natural white (middle of color temperature range).

#### Remarks:

- Standard DALI control line voltage range:9.5V to 22.5V ,type 16V.
- The two DALI control lines polarity-reversible.
- Max. 64 DALI drivers per DALI control line.
- The maximum distance length of the DALI control line is 300m at  $2\times1.5\text{mm}^2.$
- DALI bus can be wired together with any mains voltage cables, but separate wiring is recommended.

### Wiring distance vs cable size

Cable size	Distance		
2×0.50mm <sup>2</sup>	max.100m		
2×0.75mm²	max.150m		
2×1.00mm²	max.200m		
≥2×1.50mm²	max.300m		

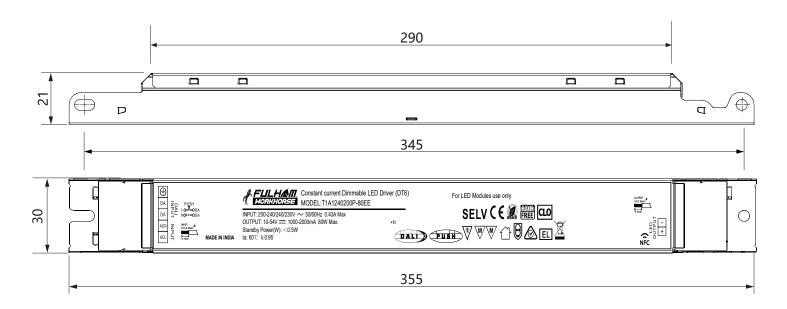
Fulham extends a limited warranty only to the original purchaser or to the first user for a period of <u>05 years @ Tc 80°C</u> from the date of manufacture when properly installed and operated under normal conditions of use. For complete terms and conditions, please reference the Fulham Product Catalog (www.fulham.com). Due to a program of continuous improvement, Fulham reserves the right to make modifications or variations in design or construction to the equipment described. © Fulham Company Limited, All Rights Reserved.



**SPECIFICATIONS** 



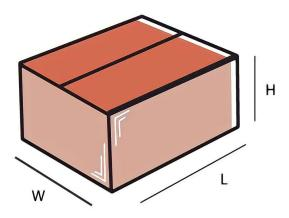
#### **Mechanical Data:**



Note: All Dimensions are in mm.

Tolerance=±0.5mm

### **Packaging**



#### Master carton

OUTER DIMENSION						
L	L W			Н		
365mm		165mm		100mm		
Net Weight	,	Gross Weight	Q	UANTITY		
6.12 kg		6.50 kg	15 pc.			

**Installation Instructions:** 

Connect Wires as per details given on the Driver Screen. Keep proper ventilation around the LED Driver and do not stack any object on it. Also a 10-15 cm clearance must be kept when the adjacent device is a heat source. Do not exceed the declared Hot spot temperature(Tc max) under any circumstances.

Fulham extends a limited warranty only to the original purchaser or to the first user for a period of <u>05 years @ Tc 80°C</u> from the date of manufacture when properly installed and operated under normal conditions of use. For complete terms and conditions, please reference the Fulham Product Catalog (www.fulham.com). Due to a program of continuous improvement, Fulham reserves the right to make modifications or variations in design or construction to the equipment described. © Fulham Company Limited, All Rights Reserved.