



#### **Features**

- Support DALI-2 dimming mode
- Support advanced functions such as CLO
- The output current of the driver can be programming through the DALI interface
- High PF, high efficiency, low THD
- Dimming range 1%~100%, output current accuracy 1%
- Soft dimming and flicker-free at any brightness, meets the new requirements of ErP certification
- Using HPC patented technology, at any dimming level, the brightness of the lights is the same
- Low smoke halogen-free flame retardant wires are optional for input and output
- Suitable for working at -30-60  $^{\circ}\mathrm{C}$
- Aluminum metal housing design
- Power input on stand-by < 0.5 W, compatible with ERP.
- LED hot-plug in protection function.
- Compliance with CE, DALI-2, EL certifications.
- Nominal life-time up to 50,000 h

#### **Interfaces**

- DALI-2(DALI-2 DT6)

#### **Functions**

- Support central emergency application (dimming normal in DC input )
- Support self-contained emergency application
- Constant light output function (CLO)
- Programming via DALI wires
- Protective features (short-circuit, overload,no-load, hot plug-in protection )

#### **Typical applications**

- LED Industrial lighting
- LED rail-transit lighting
- LED Subway station lighting





























### **SPECIFICATIONS**



DALI-2 Constant Current LED Driver

Output Voltage: 12-42VOutput Current: 2.5 - 4.0A

Warranty

Weight

Flicker Free: O/P Ripple current < 5% (LF)</li>

Output Wattage : 152W Max

Aluminum Extruson

· Suitable For wet Locations

Application:

- LED Industrial Lighting.

- LED rail-transit Lighting.

- Subway station Lighting.

<b>General Specifications</b>				
Rated Input Voltage	200-240Vac,50/60Hz			
Operating Input Voltage Range	180-264Vac,50/60Hz			
Input Current	<0.92 @ 230Vac			
Input Power	171W (Max)			
Power Factor	>0.95 @ 230Vac/Full Load			
THD	<10% @ 230Vac/Full Load			
Efficiency (Typical)	89%			
Driver Type	Constant Current DALI-2			
Output Current	Programable 1.5-2.2A ±3%			
Output Voltage Range	12-42Vdc			
Output Power	152W			
Number of Output Channels	1 Channel			
Output Type	Class I			
Dimming Controller Type	DALI-2			
Ambient Operating Temperature Range	-20°C to 60°C			
Max. Case Temperature	90°C			
Input Surge Protection	4KV/6KV			
Protections	Input Over Current : Non Resettable (Fuse)			
	Output Short Circuit : Auto Recovery (HICCUP Mode)			
	Output Open Circuit : Auto Recovery (HICCUP Mode)			
	Output Overload : Auto Recovery (HICCUP Mode)			
	Over Temperature : Auto Recovery (HICCUP Mode)			
Safety Standards	EN61347-1/2-13, GB19510.1/14, EN62384, IEEE1789			
Dali Standards	IEC62386-101, 102, 207			
Withstand Voltage	I/P-O/P:3750Vac, I/P-FG:1750Vac, O/P-FG:500Vac, I/P-DALI:1500Vac, O/P-DALI:1500Vac			
Leakage Current	<0.7mA @ 240Vac			
Isolation resistance	I/P-O/P:100MΩ / 500Vdc / 25°C / 70% RH			
Life	50,000 Hours @ 80°C			
Approvals / Class	SELV Equivalent			
IP Rating	IP 67			

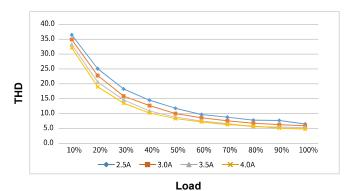
5 Years 0.727Kg



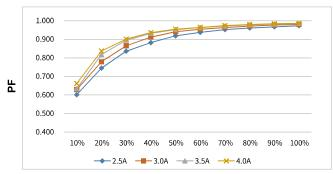
**SPECIFICATIONS** 



#### **THD vs Load**

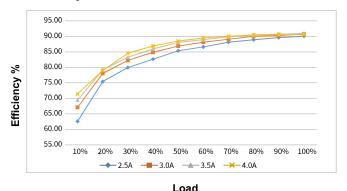


Power Factor vs Load

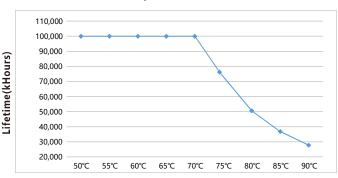


Load

#### Efficiency vs Load

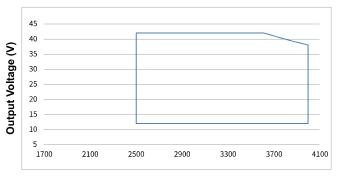


Life Time vs Case Temperature



**Case Temperature** 

## **Operating Window**



Output Current (mA)

- Output voltage x output current = output power
- The minimum current step is 1mA, the minimum voltage step is 1V, the voltage range is 12-42V, the current range is 2500-4000mA, and the voltage and current can be set arbitrarily under the premise that the output power does not exceed 152W.

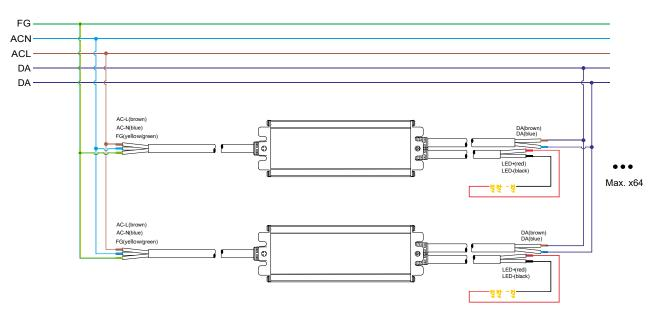


**SPECIFICATIONS** 



#### **DALI** dimming application

Wiring diagram



#### **Activating DALI control mode**

- After installation according to the wiring diagram of DALI control application, the driver will automatically switch to the DALI control mode after receiving any DALI command.

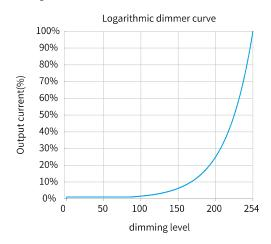
#### Remarks:

- Standard DALI control line voltage range: 9.5V to 22.5V, type 16V.
- The two DALI control lines polarity-reversible.
- Max. 64 DALI drivers per DALI control line.
- The maximum distance length of the DALI control line is 300m at  $2 \times 1.5$ mm<sup>2</sup>.
- DALI bus can be wired together with any mains voltage cables, but separate wiring is recommended.

## Wiring distance vs cable size

Cable size	Distance		
2×0.50mm²	max.100m		
2×0.75mm²	max.150m		
2×1.00mm²	max.200m		
≥2×1.50mm²	max.300m		

#### **Dimming curve**



**Remarks:** The dimming curve can be selected by DALI configuration. The default is logarithmic dimming curve.

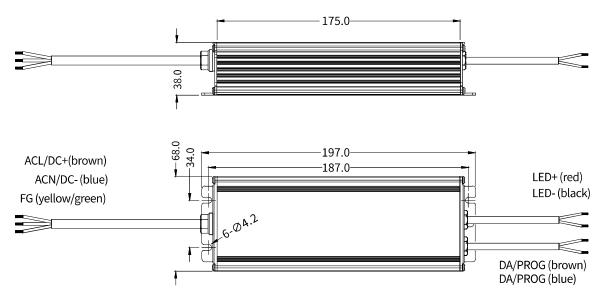
Fulham extends a limited warranty only to the original purchaser or to the first user for a period of 03 years @ Tc 80°C from the date of manufacture when properly installed and operated under normal conditions of use. For complete terms and conditions, please reference the Fulham Product Catalog (www.fulham.com). Due to a program of continuous improvement, Fulham reserves the right to make modifications or variations in design or construction to the equipment described. © Fulham Company Limited, All Rights Reserved.



**SPECIFICATIONS** 



#### **Mechanical Data:**



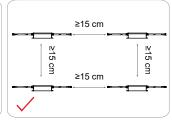
#### Note: All Dimensions are in mm.

#### Tolerance=±0.5mm

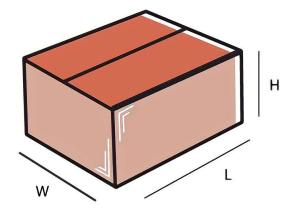
#### Installation Instruction

- The driver should be installed in a dry, acid-free, oil-free, fat-free environment.
- The installation ambient temperature of the drive shall not exceed the value of Ta at any time.
- The temperature of the mounting surface of the driver should be lower than 40°C
- The driver should keep a certain distance from the heating stuff (such as the lamp radiator).





### **Packaging**



#### Master carton

OUTER DIMENSION						
L		W		Н		
500mm		310mm		230mm		
Net Weight		Gross Weight	QUANTITY			
8.70kg	1	10.00 kg	9 pc.			

#### **Installation Instructions:**

Connect Wires as per details given on the Driver Screen. Keep proper ventilation around the LED Driver and do not stack any object on it. Also a 10-15 cm clearance must be kept when the adjacent device is a heat source. Do not exceed the declared Hot spot temperature(Tc max) under any circumstances.

Fulham extends a limited warranty only to the original purchaser or to the first user for a period of 03 years @ Tc 80°C from the date of manufacture when properly installed and operated under normal conditions of use. For complete terms and conditions, please reference the Fulham Product Catalog (www.fulham.com). Due to a program of continuous improvement, Fulham reserves the right to make modifications or variations in design or construction to the equipment described. © Fulham Company Limited, All Rights Reserved.