

T1240060S-23JB5 SPECIFICATIONS





- 3 Wire In-Track Constant Current LED Driver
- A-THD < 5%

General Specifications

- Output Current selection: 600, 550, 500, 450mA
- Flicker Free: O/P Ripple current ≤5% (LF <200Hz)
- Output Wattage: 23W
- Inbuilt Surge protection 4KV
- Output voltage range of 24~38Vdc
- Suitable for Dry locations

- · Available in Black / White Color
- Application
 - Retail Lighting
 - Office LightingDecorative Lighting

Rated Input Voltage	220-240/240/230Vac,50/60Hz
Operating Input Voltage Range	160-300Vac,50/60Hz
Input Current	0.13A Max @Rated I/P Voltage
Input Power	29W
Power Factor	>0.95 @ Rated I/P Voltage & Full Load
ATHD	<5% @ Rated I/P Voltage & Full Load
Efficiency	>85% @ Rated I/P Voltage & Full Load
Driver Type	Constant Current
Output Current	600mA ±7%, 550mA ±7%, 500mA ±7%, 450mA ±7%
	*Refer DIP switch Table for O/P current selection
Output Voltage Range	24~38Vdc
Outrot Decree	OOM Toring

Output voltage Range	24~38VdC
Output Power	23W Typical
Number of Output Channels	1 Channel
Dimming Controller Type/Dimming Range	NA
Output Type	Class II
Ambient Operating Temperature	-10°C to +40°C
Max. Case Temperature	65°C
Input Surge Protection	Line-Neutral 4kV As per EN 61000-4-5

Protections	Input Over Current		
	Input Over Voltage	: Cutoff @ >300Vac, Auto recovery	

Immunity - 300Vac for 48 hours & 440Vac for 8 hours

Input Under Voltage : Cutoff @ Vin <100Vac; Auto Recovery

Output Short Circuit : Auto Recovery (HICCUP MODE)

Output Open Circuit : Auto Recovery (HICCUP MODE)

Output Overload : YES
Thermal Foldback : NA

50,000 hours @ Tc Max

Approvals / Class SELV Equivalent, Dry Locations

Warranty 5 Years

Weight 0.150 Kg

DIP Switch Chart:

Service Life

I _{rated} (mA)	DIP Switch		Prated (W)
nated(m/A)	PIN 1	PIN 2	r rated (VV)
600	ON	ON	22.8
550	ON	OFF	20.9
500	OFF	ON	19.0
450	OFF	OFF	17.1

Note: Suitable for Indoor application only

Fulham extends a limited warranty only to the original purchaser or to the first user for a period of <u>5 years @ Tc Max</u> from the date of manufacture when properly installed and operated under normal conditions of use. For complete terms and conditions, please reference the Fulham Product Catalog (www.fulham.com). Due to a program of continuous improvement, Fulham reserves the right to make modifications or variations in design or construction to the equipment described. © Fulham Company Limited, All Rights Reserved.



T1240060S-23JB5 SPECIFICATIONS

Figure 1

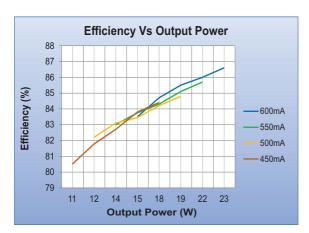


Figure 2

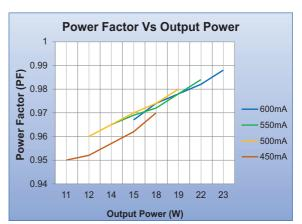


Figure 3

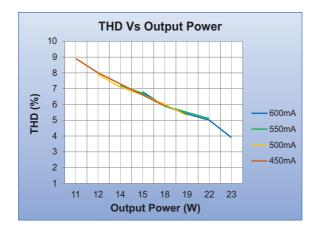


Figure 4

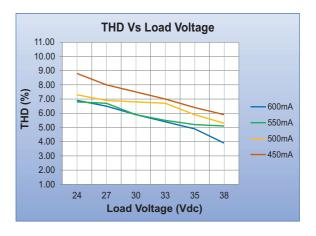
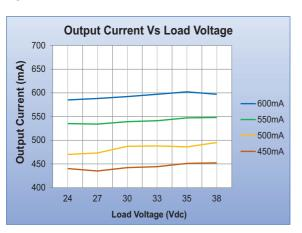


Figure 5



Fulham extends a limited warranty only to the original purchaser or to the first user for a period of <u>5 years @ Tc Max</u> from the date of manufacture when properly installed and operated under normal conditions of use. For complete terms and conditions, please reference the Fulham Product Catalog (www.fulham.com). Due to a program of continuous improvement, Fulham reserves the right to make modifications or variations in design or construction to the equipment described. © Fulham Company Limited, All Rights Reserved.

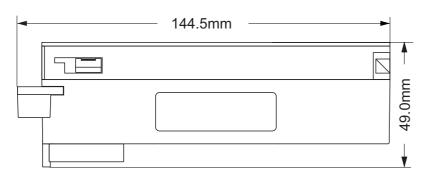


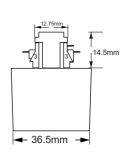
T1240060S-23JB5 SPECIFICATIONS





Mechanical Data:





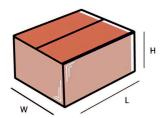
Product Image



Note: All Dimensions are in mm

Tolerance = ± 0.5 mm

Packaging

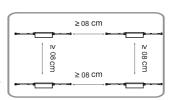


Master carton

OUTER DIMENSION							
L	V		V	Н			
190mm	Omm ·		ōmm	200mm			
Net Weight		ross eight	QL	UANTITY			
3.02Kg		3.20Kg		20pc.			

Installation Instructions:

- The driver should be installed in a dry, acid-free, oil free, fat-free environment.
- Do not exceed the declared Hot spot temperature(Tc max) under any circumstances.
- ≥ 08 cm clearance must be kept between the drivers as per installation diagram, When multiple drivers used.



Fulham extends a limited warranty only to the original purchaser or to the first user for a period of <u>5 years @ Tc Max</u> from the date of manufacture when properly installed and operated under normal conditions of use. For complete terms and conditions, please reference the Fulham Product Catalog (www.fulham.com). Due to a program of continuous improvement, Fulham reserves the right to make modifications or variations in design or construction to the equipment described. © Fulham Company Limited, All Rights Reserved.