

T12400800-44PB-G2 SPECIFICATIONS

IP 66 COMPLIANT SELV Equivalent



- Constant Current LED Driver
- Output Wattage: 44W
- Output voltage range of 40-55VDC
- Output Current: 800mA ±8%

- Wired; PC Enclosure
- Surge Immunity 4KV
- 440Vac Protection
- Suitable for Dry, Damp and Wet Location
- Under Voltage Protection
- Over Voltage Protection

General Specifications					
Rated Input Voltage	220-240/230/240VAC,50/60Hz				
Operating Input Voltage Range	110VAC~320VAC, 50/60Hz				
Input Current	0.26 A Max.				
Input Power	52W Max.				
Power Factor	0.98				
THD	<10% across load range specified				
Efficiency	>86% across load range specified				
Driver Type	Constant Current				
Output Current	800mA ±8%				
Output Voltage Range	40-55VDC				
Output Power	44W				
Number of Output Channels	1 Channel				
Dimming Controller Type/Dimming Range	NA				
RFI/EMI	NA				
Output Type	Class II (IEC 61140)				
Ambient Operating Temperature Range	-10°C to 50°C				
Max. Case Temperature	75°C				
Sound Rating	NA				
Input Surge Protection	Line-Neutral 4kV				
	Input Over Current : NON-Resettable				
	Input Over Voltage : CUTOFF @ Vin 325Vac±5%;Auto Recovery : Immunity - 320Vac for 48 hours & 440Vac for 8 hours				
	Input Under Voltage : CUTOFF @ Vin <100VAC; Auto Recovery				
Protections	Output Short Circuit : Auto recovery				
	Output Open Circuit : Auto recovery				
	Output to ground short: YES				
	Output Overload : YES				
	Over Temperature : NA				
Service Life	50,000 hours @ Tc Max				
Approvals / Class	Dry, Damp and Wet Locations				
Warranty	3 Years				
Weight	0.280Kg				
Note : The usage of a compatible SPD is recomm					
Recommended Fulham SPD - SPD1230S5A5K5					



T12400800-44PB-G2 **SPECIFICATIONS**

Figure 1

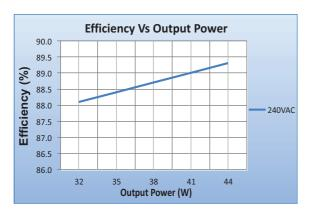


Figure 3

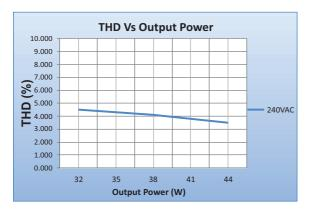


Figure 5

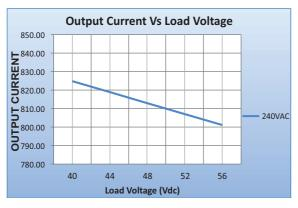


Figure 2

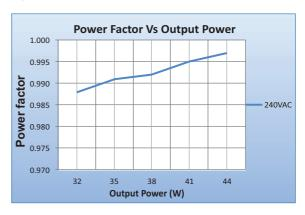


Figure 4

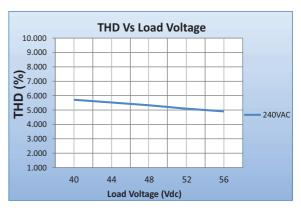
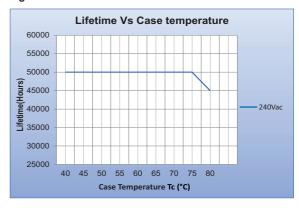


Figure 6



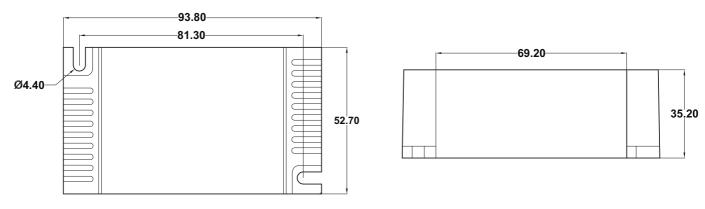


T12400800-44PB-G2 SPECIFICATIONS

IP 66 ROHS COMPLIANT SELV Equivalent



Mechanical Data



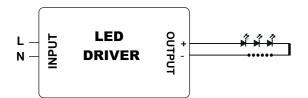
Product Image



Note: All Dimensions are in mm.

Tolerance = ± 0.5mm

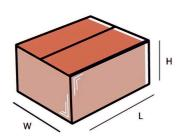
Wiring Diagrams



INPUT SIDE	LENGTH	
BLACK	250 mm	
WHITE	250 mm	

OUTPUT SIDE	LENGTH			
RED	250 mm			
BLUE	250 mm			
Output wire with TerminalN. A.				

Packaging:



Master carton

OUTER DIMENSION						
L		W		Н		
305mm	nm 220)mm	130mm		
Net Weight	Gross Weight		Ql	JANTITY		
8.4Kg	8.9Kg		30pc.			

Installation Instructions:

- The driver should be installed in a dry, acid-free, oil free, fat-free environment.
- Do not exceed the declared Hot spot temperature(Tc max) under any circumstances.

Fulham extends a limited warranty only to the original purchaser or to the first user for a period of 3 years @ Tc Max from the date of manufacture when properly installed and operated under normal conditions of use. For complete terms and conditions, please reference the Fulham Product Catalog (www.fulham.com). Due to a program of continuous improvement, Fulham reserves the right to make modifications or variations in design or construction to the equipment described. © Fulham Company Limited, All Rights Reserved.